Revista Ingeniería Biomédica ISSN 1909-9762 / Volumen 11 / Número 22 / Julio-diciembre de 2017 / pp. 45-51 Universidad EIA-Universidad CES / Envigado, Colombia



Application of a Vital Signs Monitor Usage Training Model

C. Arcila ^v, V. Montes, J.G. Barreneche

Bioinstrumentation and Clinical Engineering Research Group - GIBIC, Bioengineering Department, Engineering Faculty, Universidad de Antioquia UdeA, Medellín, Colombia

Abstract—On one hand, technological training on medical devices is a major aspect of the requirements in decree #4725 of 2005 issued by the Invima [1], also health training protocols are an aspect of the resolution 2003 of 2014 issued by the Colombian Ministry of Social Protection [2]. Several Colombian and international regulations indicate the need to perform training on medical devices oriented to clinic users and other personnel. An important aspect to implement user training on medical devices in different health centers is to promote the correct use of these devices, that implies the performing a safe and quality patient care as well as other aspects attending patients. Another aspect to take into account, is the equipment preservation. This article aims to analyze previous reviews on training models and to implement some variations on methodological practices to develop a training model based on the results training a group of bioengineering students.

Keywords—Biomedical Equipment, Medical Devices, Technology Assessment, Clinical Engineering, Training Models, Bioengineering.

APLICACIÓN DE UN MODELO DE CAPACITACIÓN PARA MONITORES DE SIGNOS VITALES

Resumen—Por un lado, la capacitación tecnológica para dispositivos médicos es un aspecto importante de los requerimientos del Decreto 4725 de 2005 publicado por el Invima [1], asimismo los protocolos de capacitación en salud son parte de la resolución 2003 de 2014 emitida por el Ministerio Colombiano de La Protección Social [2]. Varias regulaciones colombianas e internacionales indican la necesidad de implementar procesos de capacitación en dispositivos médicos orientados a usuarios en clínicas y otro tipo de personal. Un aspecto importante para implementar la capacitación de los usuarios en dispositivos médicos en diferentes centros de salud es promover el uso correcto de estos dispositivos, lo que implica una atención segura y de calidad para los pacientes, así como otros aspectos de atención a los pacientes. Otro aspecto a tener en cuenta, es la preservación del equipo. Este artículo tiene como objetivo analizar revisiones anteriores sobre modelos de capacitación e implementar algunas variaciones en las prácticas metodológicas para desarrollar un modelo de capacitación basado en los resultados de formación a un grupo de estudiantes de bioingeniería.

Palabras Claves-Equipos biomédicos, dispositivos médicos, valoración tecnológica, ingeniería clínica, modelos de capacitación, bioingeniería.

Dirección para correspondencia: catherine.arcila@udea.edu.co
DOI: https://doi.org/10.24050/19099762.n22.2017.1182

APLICATIVO DE UM MODELO DE TREINAMENTO PARA MONITORES DE SIGNOS VITAIS

Resumo—Por um lado, a capacitação tecnológica em dispositivos médicos é um aspecto importante dos requerimentos do decreto # 4725 de 2005 emitido pelo Invima [1], também os protocolos de capacitação em saúde são um aspecto da resolução 2003 de 2014 emitida pelo Ministério Colombiano de proteção social [2]. Várias regulações colombianas e internacionais indicam a necessidade de realizar capacitação em dispositivos médicos orientados a usuários de clínicas e outro pessoal. Um aspecto importante para implementar a capacitação dos usuários em dispositivos médicos em diferentes centros de saúde é promover o uso correto destes dispositivos o que implica a realização de uma atenção de pacientes segura e de qualidade, bem como outros aspectos de assistência aos pacientes. Outro aspecto a ter em conta, é a preservação da equipe. Este artigo tem como objetivo analisar revisões anteriores sobre modelos de formação e implementar algumas variações nas práticas metodológicas para desenvolver um modelo de formação baseado nos resultados de formação de um grupo de estudantes de bioengenharia.

Palavras-chave—Equipamentos Biomédicos, Dispositivos Médicos, Avaliação Tecnológica, Engenharia Clínica, Modelos de Capacitação, bioengenharia.

I. INTRODUCTION

A patient death reporting study made between 2010 and 2012 in an English hospital showed that the 6% of a sample of 2010 cases resulted from the equipment failure due to its bad usage, bad setting or bad reading by health professionals [3].

An appropriate training to the assistant personnel allows to know and practice the correct technology management which provides greater security to the patients, as well as better diagnostics and treatments. In long terms this helps to reduce the incidence of medical equipment failure, since a great percentage of accidents and damages originates from mistakes made by the operator when the implementation of biomedical equipment fails [4].

Measure usability in health-care environments allows to optimize the benefits of technology implementation. Studies carried out in Finland about health-care personnel experience with the EHR (Electronic Health Record) demonstrate the need to optimize the implementation of health technologies. According to statistics reported in 2014, the knowledge using these Systems remains as critical as in 2010 [5].

To achieve this objective, trained personal should give continuous training to health-care entities that are governed by mandatory regulations on technovigilance. One of them is about technological training on medical devices and services necessary to the correct functioning of medical equipment. In Colombia it is stablished by the Invima on the decree 4725 of 2005 [1] and on the resolution 2003 of 2014 issued by the Colombian Ministry of social protection [2] that is related to training protocols in companies providing health-care services. Other voluntary standards like ISO 9001 of 2015, establish a model to ensure a quality management system in products and services [6]. ISO 13485 of 2016 specifies requirements for a quality management system [7] and national health-care accreditation with its technology standard focused on efficiency, effectiveness and safety [8]. All these regulations indicate the minimum requirements for a medical center due to the constant new-technology acquisition, personnel exchange, or just by the inexperience on the correct equipment usage [4].

There are several and accessible training models that can be carried out by determining the best way to do it. Based on this study it is intended, first, to incorporate training models by analyzing and coupling its results obtaining a structured and improved plan to perform this work in an optimal manner; and second, to assess the efficiency of different methodologies implemented in the training as well as their impact through some kirkpatrick-model parameters to afterwards analyze the results by quantifying the knowledge through written and practical tests.

II. METHODOLOGY

For the correct development of the project, it is intended as a first instance, to execute a management plan that will help us to solve the problem in the most appropriate way.

The project contains several stages. First of them is search bibliography regarding the basic concepts of healthcare personnel training, which is mainly emphasized in vital-sings monitors. Secondly, acquire excellent knowledge and skills to manage vital-sings monitor by applying theoretical resources to the practice. In third place, search various training models and chose one to apply. Accordingly, adjustment stage is the last one, executing variations to obtain different results that were analyzed based on the feedback received.

The process was divided into a theoretical and a practical test, both consist of a series of functions to

perform or theory to know about the biomedical device of a document provided by the provider with some modifieds because the document was one of the reference of series but no with vital-signs monitor implemented, the final test consisted of 30 questions.

Based on different training methodologies implemented, were applied the first two levels of kirkpatrick model that are *reaction* and *learning*; the first one with the purpose of measuring the participants satisfaction, and the second one, of describing the increase of people's knowledge and skills as a training consequence; in order to determine the process value [9]. The learning level was assessed by two parameters: right answer and response time. The right answer through a theoretical test and by right answer and response time through a practical test.

The training was made with a real vital-signs multiparameter monitor with 10 parameters (ECG, ORS detection range, ST ,arrhythmia detection, respiration, SpO₂ temperature, NBP, invasive blood pressure, cardiac output) the display is a TFTLCD type with a diagonal size of 310 mm (12.2 in), resolution of 800 x 600 pixels and 6 standard or 8 optionals channels, the rotary knob and fixed keys allows easy to use menu structure ; physically the vital-signs monitor are H x W x D 272 x 384 x 190 mm (10.7 x 15.1 x 7.5 in) and 6.2 kg (13.6 lbs) weight and with external battery 6.8 kg (14.9 lbs) [11] according to the expert's advice, this type of monitors is generally used in intensive care units or surgeries. We took the answers from a vital-sings monitor expert as the reference to establish the assessment range (from 1 to 3, being 3 the highest level and 1 the lowest) based on rubrics.

The first part of the present project was made with students to strengthen their abilities as they will have to solve this type of situations in the future, wherefore bioengineers must impart training to assistance personnel in healthcare facilities. This is intended to increase the health-care personnel problem-solving skills with vital signs monitor.

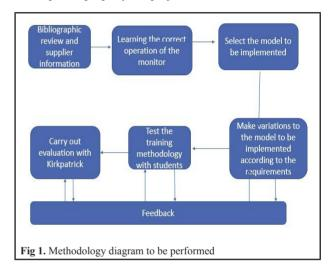
Initially three sessions are held in which the population is characterized and describe the methodology to be performed Session I: group of 30 bioengineering students coursing the fifth semester.

Initially a global theoretical introduction is made about the monitor and why it is necessary to perform these procedures, later for the training of equipment management

The session was divided into 2 parts in order to compare and analyze the results obtained from a subgroup of people who were statistically with non-probabilistic sampling [10] chosen to perform the evaluation of theoretical or practical knowledge after the training.

In order to compare the results of session 1, a practical training session is held with a group of 20 bioengineering students coursing the eighth and ninth semester where a group of 10 people were statistically with non-probabilistic sampling [10] chosen to perform the practical test and a theoretical training session is held with a group of 10 bioengineering students coursing the six semester , in this session all population realized the theoretical test.

Fig. 1 illustrates summarized steps to follow to development properly the project.



III. RESULTS

The results obtained on the project were based, first, on the characterization of the population to be trained on biomedical technology; second, on the establishment of the training protocol implemented for each variation; and lastly, on the assessment of the established parameters.

The functions contained in the user manual provided by the medical device provider, were classified in two levels: basic and intermediate depending on the complex and number of steps that the user must follow to perform the basic functions that the health-care personnel must know in this case [12, 13], according to an expert from the medical device company, used as a reference.

The questionnaire was carried out after the training and consists of 30 questions about appropriate connections, functions or commands to perform some action or measurement of the body through the monitor and others about theoretical knowledge.

abla 1. Results of tra	ining 1,2 and 3		
Number of participants evaluated	16	10	10
Duration of session (minutes)	45	40	40
Number of participants that realized theoretical test	8	-	10
Number of participants that realized practical test	8	10	-
Average of the correct questions answered from the theoretical test	13/30	28/30	17/30
Average of the correct questions answered from the practical test	19/30	28/30	20/30
Average time per uestion in practical test (seconds)	69	60	-
Frequently asked questions	Difficult visualiz ation of the monitor and more specific procedu res.	More training time, make more measure ments.	Unfavorable methodology
Specific result	1,97/3	2,62/3	1,25/3


Session 1.Theory 2.Practice 3.Theory practice

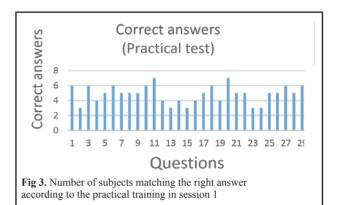
Table 1 shows the different training sessions, the results and the characteristics of each one.

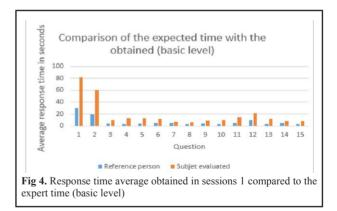
Based on the results obtained through the different sessions, a comparison is made between the performance and learning of the students in the two modalities of evaluation.

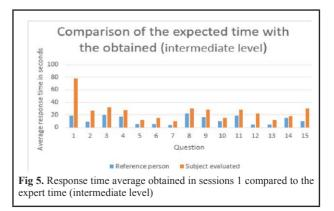
Session 1

The following figures represents the results obtained from the theoretical and practical part of session 1 that shows number of participants answer correctly each question.







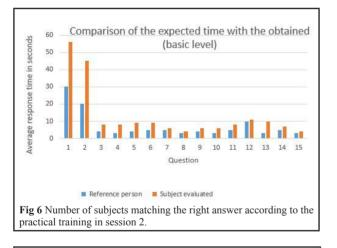


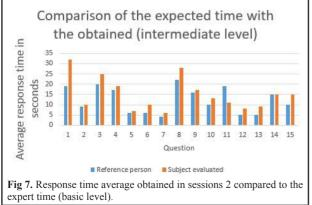
Session 2

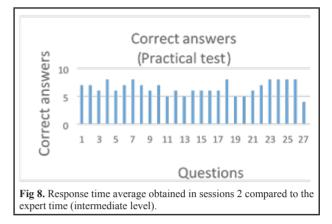
The next figures represents the resuls obtained from the practical part by session number 2, the first one shows number of participants answer correctly each question and the others show a comparison between the results obtained in sessions 2 in terms of the responses of the basic and intermediate level evaluations respectively, as well as in terms of the guidelines of the provider advisor taken as a reference to assess the knowledge level to manage vitalsings monitors.

From both graphs 2 and 3, it is possible to identify some questions in which knowledge should be reinforced, also, it should be noted that the results brought out from the theoretical training were not as satisfactory as the results from the practical training.

The Fig. 4 and 5 show a comparison between the results obtained in practical sessions 1 in terms of the responses of the basic and intermediate level evaluations respectively, as well as in terms of the guidelines of the provider advisor taken as a reference to assess the knowledge level to manage vital sings monitors.








Session 3

The last session corresponding to Fig. 9 that represents the results obtained from the theoretical session 3 that shows number of participants answer correctly each question.



By means of this last graph compared to the others we can see that it was the session with the worst results.

IV. DISCUSSION

Session I

At the training beginning, the students were question about their knowledge on vital-signs monitors. Despite they had zero knowledge on this equipment, it was possible to obtain an optimal result in the training development, as shown in Table 1 presented in the results. Comparing Fig. 2 and 3 It was observed that the practical training is the best option to carry out the training.

Through the analysis of the response times we can observe the great need to strengthen these processes since it is remarkable the difference with respect to the expert and from the strengthening of the bases we get to broader knowledge that favor the implementation of technology in medicine. On the part of the satisfaction responses on the part of the personnel, the change was observed in the good comments by the students trained under the practice that were motivated and interested in the subject with respect to the students trained under the theoretical modality Which made comments of dissatisfaction or constructive criticism for a next event.

Session II

Implementing a process with physical technology interaction contributes to a better development in the understanding of the trained participants, since this visual stimulus helps them to record in an easier way the procedure to be performed. All the results obtained in all the scenes made It is highlighted that in this section the results were obtained More optimistic of the project, in the graphs 6, 7 and 8 Evidence as the subjects in the question Answers to the different types of evaluation According to the satisfaction survey people were comfortable with the way of training, the comments were positive

Session III

The graph 9 obtained in this series with graphs 6, 3 and 2 shows the unsatisfactory results obtained by means of the theoretical training, the correct answers are inferior in comparison with the result of the other interventions According to the satisfaction survey, trained subjects did not adequately assimilate the training process, comments were obtained such as "more iteration at the time of training".

A future work should be focused on improving the training processes based on the results and its considerations; in order to guide a project aimed to healthcare personnel as well as to their needs in the different areas since the implementation of these monitors is broad and will depend on the professional's needs.

V. CONCLUSION

Through the different bibliographic resources it can be see the great need to expand knowledge and to strengthen the training plans from the grassroots and then to lead to new projects that extend throughout the field of health-care because the ability to implement biomedical technology is proportional to the health-care services quality and it avoids accidents with patients and equipment.

The lack of information about this great problem minimizes the solutions that cover this great risk, therefore, to make aware personnel about risks from different factors like patient's life, accidents, mishaps, costs, medical equipment preservation, is a key factor to offer training. Based on the different graphics and on every process that represents the vital signal monitor trainning, it was found that the number of participants affects the training quality for different factors like: visibility and equipment interaction.

REVISTA INGENIERÍA BIOMÉDICA

ACKNOWLEDGMENT

This work was partially supported by the General System of Royalties, of the Republic of Colombia, through the project "Fortalecimiento de la plataforma tecnológica para la formación especializada en el área de la salud y el desarrollo de tecnología biomédica" (Strengthening of the technological platform for specialized training in the area of health and biomedical technology development), code RutaN-139C.

References

- «Documentol decreto_4725_2005.pdf». [Online]. Available in: https://www.invima.gov.co/images/stories/normatividad/dec reto_4725_2005.pdf. [Accessed: 16-ene-2017].
- [2]. «Resolución 2003 de 2014.pdf». [Online]. Available in : https://www.minsalud.gov.co/Normatividad_Nuevo/Resoluc i%C3%B3n%202003%20de%202014.pdf. [Accessed: 16ene-2017].
- [3]. L. J. Donaldson, S. S. Panesar, y A. Darzi, «Patient- Safety-Related Hospital Deaths in England: Thematic Analysis of Incidents Reported to a National Database, 2010–2012», *PLOS Med*, vol. 11, n.º 6, p. e1001667, june. 2014.
- [4]. G.A. Franco, D. Jaramillo, J. G. Barreneche « Modelo de capacitación de tecnología biomédica para clínicas y hospitales de tercer nivel, enfocado en personal asistencial » 2015- Revista ingeniería biomédica.
- [5]. J. Kaipio *et al.*, «Usability problems do not heal by themselves: National survey on physicians' experiences with EHRs in Finland», *International Journal of Medical Informatics*, vol. 97, pp. 266-281, ene. 2017.
- [6]. «Whitepaper_Systems_ISO_9001_2015_VF_low.pdf». [Online]. Available in: https://www.tuv.com/media/mexico/quienes_ somos_1/Whit epaper_Systems_ISO_9001_2015_VF_low.pdf. [Accessed:16-ene-2017].
- [7]. «ISO 13485:2016 Medical devices -- Quality management systems -- Requirements for regulatory purposes».
 [Online]. Available in : http://www.iso.org/iso/catalogue_ detail?csnumber=59752. [Accessed:16-ene-2017].
- [8]. «manual-acreditacion-salud-ambulatoriohospitalario.pdf». [Online]. Available in: https://www.minsalud.gov.co/sites/rid/ Lists/BibliotecaDigita l/RIDE/DE/CA/manual-acreditacion-saludambulatoriohospitalario.pdf. [Accessed:16-ene-2017].
- [9]. S. Farjad, «The Evaluation Effectiveness of Training Courses in University by Kirkpatrick Model (Case Study: Islamshahr University)», Procedia - Social and Behavioral Sciences, vol. 46, pp. 2837-2841, ene. 2012.
- [10]. «Muestreo no probabilístico. » [Online]. Available: https:// explorable.com/es/muestreo-no-probabilistico.[Accessed: 30-Jan-2017].

- [11]. «delta-xl-ds-9051660-en.pdf». [Online]. Available: https:// www.draeger.com/products/content/delta-xl-ds9051660-en.pdf. [Accessed: 31-Jan-2017].
- [12]. «LIT-027/Jan2007Page1of2 delta-skills-checkklistkey-us.pdf». [Online]. Available in: http://www.draeger.com/sites/assets/ PublishingImages/Prod ucts/mon_infinity_kappa/US/delta-skillscheckklist-keyus.pdf. [Accessed: 04-nov-2016].
- [13]. «LIT-026/Jan2007 basic-skills-checklist-delta-xlkappa.pdf». [Online]. Available in: https://www.draeger.com/products/content/ basic-skillschecklist-delta-xl-kappa.pdf. [Accessed: 16-ene-2017].